

Fund Update

for the period ended 30 September 2021

This fund update was first made publicly available on 16 December 2021

What is the purpose of this update?

This document tells you how the AMP Cash Fund has performed and what fees were charged. The document will help you to compare the fund with other funds. AMP Wealth Management New Zealand Limited prepared this update in accordance with the Financial Markets Conduct Act 2013. This information is not audited and may be updated.

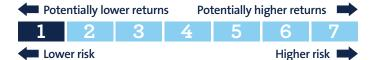
Description of this fund

This is a single sector fund which primarily invests in cash and short-term deposits. The fund aims to achieve modest, stable returns with a very low level of investment risk, in exchange there should be no significant short-term movements up and down in the value of your investments.

Total value of the fund	\$5,448,919	
Number of investors in the fund	227	
The date the fund started	1 March 2000	

What are the risks of investing?

Risk indicator for the AMP Cash Fund:



The risk indicator is rated from 1 (low) to 7 (high). The rating reflects how much the value of the fund's assets goes up and down. A higher risk generally means higher potential returns over time, but more ups and downs along the way.

To help you clarify your own attitude to risk, you can seek financial advice or work out your risk profile at sorted.org.nz/tools/investor-kickstarter.

Note that even the lowest category does not mean a risk-free investment, and there are other risks that are not captured by this rating.

This risk indicator is not a guarantee of a fund's future performance. The risk indicator is based on the returns data for the past 5 years. While risk indicators are usually relatively stable, they do shift from time to time. The risk indicator will continue to be updated in future fund updates.

Specific risk

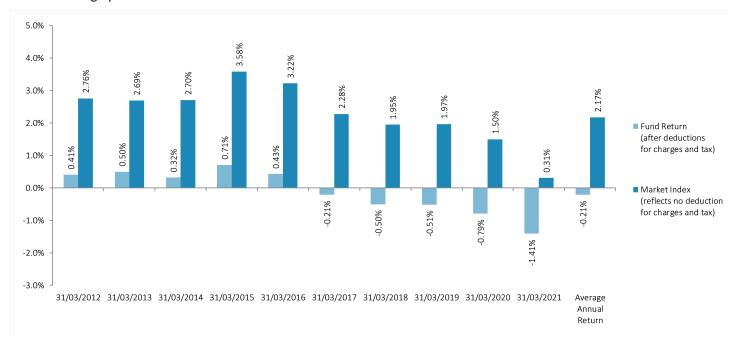
In addition to the general investment risks, you should be aware this fund is concentrated in a particular asset class and not diversified across multiple asset classes. At any given point, market conditions that cause one asset class to perform well may cause another asset class to perform poorly. This could result in negative or lower than expected returns compared to a fund which is diversified across multiple asset classes.

How has the fund performed?

	Average over past 5 years ¹	Past year ¹
Annual return (after deductions for charges and tax)	-0.83%	-1.57%
Annual return (after deductions for charges but before tax)	-1.15%	-2.17%
Market index annual return (reflects no deduction for charges and tax)	1.39%	0.32%

The market index annual return is based on the Bloomberg NZBond Bank Bill Index. Additional information about the market index is available on the offer register at **disclose-register.companiesoffice.govt.nz**. Index disclaimers can be found on the AMP website at **amp.co.nz/indexdisclaimers**.

Annual return graph1



This shows the return after fund charges and tax for each of the last 10 years ending 31 March. The last bar shows the average annual return for the last 10 years, up to 30 September 2021.

Important: This does not tell you how the fund will perform in the future.

Returns in this update are after tax at the highest prescribed investor rate (PIR) of tax for an individual New Zealand resident. Your tax may be lower.

What fees are investors charged?

Investors in the AMP Cash Fund are charged fund charges. In the year to 30 September 2021 these were:

	% net asset value
Total fund charges (estimated) ²	2.63%
Which are made up of -	
Total management and administration charges (estimated)	2.63%
Including -	
Manager's basic fee (estimated) ³	2.61%
Other management and administration charges (estimated) 4	0.02%
Total performance-based fees	0.00%
Other charges	Dollar amount per investor or description of how charge is calculated
NIL	

Investors may also be charged individual action fees for specific actions or decisions (for example, for withdrawing from or switching funds). Small differences in fees and charges can have a big impact on your investment over the long term.

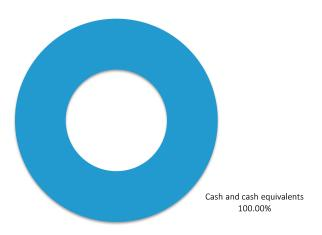
Example of how this applies to an investor

Craig had \$10,000 in the fund at the start of the year and did not make any further contributions. At the end of the year, Craig incurred a loss after fund charges were deducted of \$157.00 (that is -1.57% of his initial \$10,000). Craig also paid \$0.00 in other charges. This gives Craig a total loss after tax of \$157.00 for the year.

What does the fund invest in?

Actual investment mix⁵

This shows the types of assets that the fund invests in.



Target investment mix

This shows the mix of assets that the fund generally intends to invest in.

Asset Type	Allocation
Cash and cash equivalents	100.00%
New Zealand fixed interest	0.00%
International fixed interest	0.00%
Australasian equities	0.00%
International equities	0.00%
Listed property	0.00%
Unlisted property	0.00%
Commodities	0.00%
Other	0.00%

Top 10 investments⁵

	Name	Percentage of fund net assets	Asset Type	Country	Credit rating (if applicable)
1	ASB Call Account	15.64%	Cash and cash equivalents	New Zealand	N/A
2	Bank of New Zealand Call Account	8.22%	Cash and cash equivalents	New Zealand	N/A
3	Bank of New Zealand - maturing 8 Oct 2021	6.68%	Cash and cash equivalents	New Zealand	P-1
4	ANZ Bank New Zealand Ltd - maturing 8 Nov 2021	6.68%	Cash and cash equivalents	New Zealand	P-1
5	Bank of New Zealand - maturing 9 Nov 2021	6.68%	Cash and cash equivalents	New Zealand	P-1
6	Westpac New Zealand Ltd - maturing 12 Nov 2021	6.68%	Cash and cash equivalents	New Zealand	P-1
7	Westpac New Zealand Ltd - maturing 7 Dec 2021	6.67%	Cash and cash equivalents	New Zealand	P-1
8	ANZ Bank New Zealand Ltd - maturing 7 Dec 2021	6.67%	Cash and cash equivalents	New Zealand	P-1
9	Bank of New Zealand - maturing 8 Dec 2021	6.67%	Cash and cash equivalents	New Zealand	P-1
10	ASB Bank Ltd - maturing 31 Dec 21	6.67%	Cash and cash equivalents	New Zealand	P-1

The top 10 investments make up 77.26% of the fund.

Key personnel

This shows the directors and employees who have the most influence on the investment decisions of the fund.

Name	Current position	Time in current position	Other current position	Time in other current position
Timothy Pritchard	Investment Committee	2 years and	General Counsel,	3 years and
	Member	6 months	AMP Wealth Management New Zealand	4 months
Jeffery Darren Ruscoe	Investment Committee	2 years and	Chief Client Officer,	2 years and
	Member	6 months	AMP Wealth Management New Zealand	6 months
Blair Robert Vernon	Investment Committee	10 years and	Chief Executive,	2 years and
	Member	3 months	AMP Wealth Management New Zealand	9 months
Mark David Ennis	Investment Committee	1 year and	Managing Director,	1 year and
	Member	2 months	AdviceFirst Limited	7 months

Further information

You can also obtain this information and some additional information from the offer register at disclose-register.companiesoffice.govt.nz.

Notes

- On 12 July 2021, AMP Wealth Management New Zealand Limited (AMPWM) took over from AMP Capital Investors (New Zealand) Limited (AMP Capital) as the underlying fund manager for this Fund and commenced transition of the Fund to AMPWM's new investment approach (for more information see amp.co.nz/transforming-amp). The transition completed during the quarter to 30 September 2021 and, with effect from completion of the transition, BlackRock Investment Management (Australia) Limited (BlackRock) commenced providing investment management services to AMPWM for its wholesale funds. The fund performance in the table shows fund performance which relates to both AMPWM (with support from BlackRock) and AMP Capital.
- 2 The total fund charges are inclusive of any applicable GST.
- The Manager's basic fee has been estimated using the maximum amount payable by an investor. Lower fees may apply to investors depending on when they joined, whether their account is locked-in and if they negotiated an ongoing fee with their Adviser. To find out what fees are applicable to you, please contact your Adviser.
- The other management and administration charges include estimates of underlying fund charges provided by underlying fund managers. The balance dates of the underlying fund(s) do not align with the balance date of the fund. To estimate the charges, AMP includes the underlying fund charges as at the relevant underlying fund(s) balance date, adjusted (where required) to reflect any material changes advised to AMP by the relevant underlying manager as having occurred during the intervening period.
- 5 The actual investment mix and top ten investments have been calculated excluding cash and cash equivalents held for operational purposes.

Phone 0800 808 801

Email investments@amp.co.nz

Web amp.co.nz

Follow Us On



Want to know more?

For more information about the Scheme, please visit amp.co.nz, contact us on 0800 808 801 or talk to your Adviser today.