

Fund Update

for the year ended 31 March 2022

This fund update was first made publicly available on 30 June 2022

What is the purpose of this update?

This document tells you how the FLP Cash Fund has performed and what fees were charged. The document will help you to compare the fund with other funds. AMP Wealth Management New Zealand Limited prepared this update in accordance with the Financial Markets Conduct Act 2013. This information is not audited and may be updated.

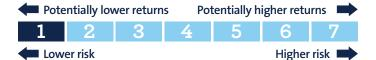
Description of this fund

This is a single sector fund which primarily invests in cash and short-term deposits. The fund aims to achieve modest, stable returns with a very low level of investment risk, in exchange there should be no significant short-term movements up and down in the value of your investments.

Total value of the fund	\$16,218,000	
Number of investors in the fund	1,364	
The date the fund started	8 May 2009	

What are the risks of investing?

Risk indicator for the FLP Cash Fund:



The risk indicator is rated from 1 (low) to 7 (high). The rating reflects how much the value of the fund's assets goes up and down. A higher risk generally means higher potential returns over time, but more ups and downs along the way.

To help you clarify your own attitude to risk, you can seek financial advice or work out your risk profile at sorted.org.nz/tools/investor-kickstarter.

Note that even the lowest category does not mean a risk-free investment, and there are other risks that are not captured by this rating.

This risk indicator is not a guarantee of a fund's future performance. The risk indicator is based on the returns data for the past 5 years. While risk indicators are usually relatively stable, they do shift from time to time. The risk indicator will continue to be updated in future fund updates.

Specific risk

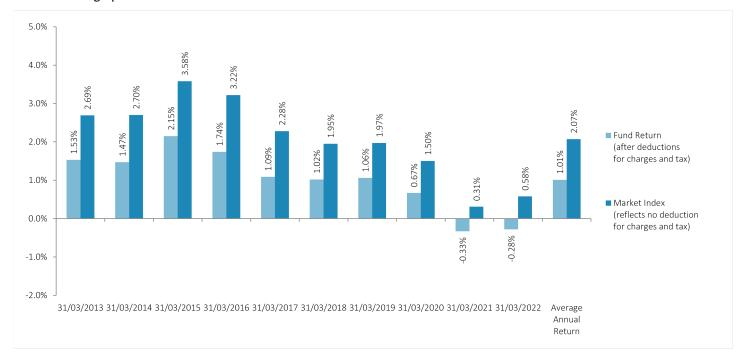
In addition to the general investment risks, you should be aware this fund is concentrated in a particular asset class and not diversified across multiple asset classes. At any given point, market conditions that cause one asset class to perform well may cause another asset class to perform poorly. This could result in negative or lower than expected returns compared to a fund which is diversified across multiple asset classes.

How has the fund performed?

	Average over past 5 years ¹	Past year ¹
Annual return (after deductions for charges and tax)	0.43%	-0.28%
Annual return (after deductions for charges but before tax)	0.60%	-0.39%
Market index annual return (reflects no deduction for charges and tax)	1.26%	0.58%

The market index annual return is based on the Bloomberg NZBond Bank Bill Index. Additional information about the market index is available on the offer register at **disclose-register.companiesoffice.govt.nz**. Index disclaimers can be found on the AMP website at **amp.co.nz/indexdisclaimers**.

Annual return graph1



This shows the return after fund charges and tax for each of the last 10 years ending 31 March. The last bar shows the average annual return for the last 10 years, up to 31 March 2022.

Important: This does not tell you how the fund will perform in the future.

What fees are investors charged?

Investors in the FLP Cash Fund are charged fund charges. In the year to 31 March 2022 these were:

	% net asset value	
Total fund charges ²	1.01%	
Which are made up of -		
Total management and administration charges	1.01%	
Including -		
Manager's basic fee ^{3,4}	0.85%	
Other management and administration charges ⁵	0.16%	
Total performance-based fees	0.00%	
Other charges	Dollar amount per investor or description of how charge is calculated	
Account Fee	Members who joined the Scheme prior to 19 May 1997 are charged an annual account fee of \$60 on the anniversary date of their account establishment. When the member's balance is over \$30,000, as at the plan anniversary, this fee is waived. These members also receive a reduced management fee in the form of a rebate. Members can refer to their product documentation, or contact AMP at the details below, to determine the fee structure applicable to them.	


Investors may also be charged individual action fees for specific actions or decisions (for example, for withdrawing from or switching funds). Small differences in fees and charges can have a big impact on your investment over the long term.

Example of how this applies to an investor

Craig had \$10,000 in the fund at the start of the year and did not make any further contributions. At the end of the year, Craig incurred a loss after fund charges were deducted of \$28.00 (that is -0.28% of his initial \$10,000). Craig also paid \$0.00 in other charges. This gives Craig a total loss after tax of \$28.00 for the year.

What does the fund invest in?

This shows the types of assets that the fund invests in.



Target investment mix

This shows the mix of assets that the fund generally intends to invest in.

Asset Type	Allocation
Cash and cash equivalents	100.00%
New Zealand fixed interest	0.00%
International fixed interest	0.00%
Australasian equities	0.00%
International equities	0.00%
Listed property	0.00%
Unlisted property	0.00%
Commodities	0.00%
Other	0.00%

Top 10 investments⁶

	Name	Percentage of fund net assets	Asset Type	Country	Credit rating (if applicable)
1	Bank of New Zealand Call Account	10.32%	Cash and cash equivalents	New Zealand	N/A
2	ASB Bank Ltd - maturing 23 May 2022	9.36%	Cash and cash equivalents	New Zealand	P-1
3	ANZ Bank New Zealand Ltd - maturing 4 Apr 2022	4.69%	Cash and cash equivalents	New Zealand	P-1
4	Bank of New Zealand - maturing 3 May 2022	4.68%	Cash and cash equivalents	New Zealand	P-1
5	Bank of New Zealand - maturing 10 May 2022	4.68%	Cash and cash equivalents	New Zealand	P-1
6	ASB Bank Ltd - maturing 11 May 2022	4.68%	Cash and cash equivalents	New Zealand	P-1
7	Westpac New Zealand Ltd - maturing 16 May 2022	4.68%	Cash and cash equivalents	New Zealand	P-1
8	ASB Bank Ltd - maturing 17 May 2022	4.68%	Cash and cash equivalents	New Zealand	P-1
9	Westpac New Zealand Ltd - maturing 1 Jun 2022	4.68%	Cash and cash equivalents	New Zealand	P-1
10	Bank of New Zealand - maturing 19 Apr 2022	4.22%	Cash and cash equivalents	New Zealand	P-1

The top 10 investments make up 56.67% of the fund.

Key personnel

This shows the directors and employees who have the most influence on the investment decisions of the fund.

Name	Current position	Time in current position	Other current position	Time in other current position
Timothy Pritchard	Investment Committee	3 years and	General Counsel,	3 years and
	Member	0 months	AMP Wealth Management New Zealand	10 months
Jeffery Darren Ruscoe	Investment Committee	3 years and	Chief Client Officer,	3 years and
	Member	0 months	AMP Wealth Management New Zealand	0 months
Blair Robert Vernon	Investment Committee	10 years and	Chief Executive,	3 years and
	Member	9 months	AMP Wealth Management New Zealand	3 months
Mark David Ennis	Investment Committee	1 year and	Managing Director,	2 years and
	Member	8 months	AdviceFirst Limited	1 month

Further information

You can also obtain this information and some additional information from the offer register at disclose-register.companiesoffice.govt.nz.

Notes

- From 12 July 2021, AMP Wealth Management New Zealand Limited (AMPWM) took over from AMP Capital Investors (New Zealand) Limited (AMP Capital), now known as Macquarie Asset Management (NZ) Limited (Macquarie), as the underlying fund manager for this fund. The fund performance in the table shows fund performance which relates to both AMPWM (with support from BlackRock Investment Management (Australia) Limited) and AMP Capital, now known as Macquarie.
- 2 The total fund charges are inclusive of any applicable GST.
- Members may receive fee rebates based on qualifying criteria. These rebates have not been included in the calculation of the fees. Members can refer to their product documentation, or contact AMP at the details below, to identify the fee structure applicable to them.
- 4 The Manager's basic fee is an estimated bundled fee for the combined services of the Supervisor, underlying investment management fees and an Adviser fee being up to 0.45%.
- 5 The other management and administration charges include estimates of underlying fund charges provided by underlying fund managers.
- 6 The actual investment mix and top ten investments have been calculated excluding cash and cash equivalents held for operational purposes.

Phone 0800 081 081

Email investments@amp.co.nz

Web amp.co.nz

Follow Us On

f in y

Want to know more?

For more information about the Scheme, please visit amp.co.nz, contact us on 0800 081 081 or talk to your Adviser today.